

use these links to learn more about PROSOCO



About us



Our website



Email us

Sure Klean

MASONRY CLEANING PRODUCTS

You. Us. The project.





Stains, stains, go away...

Need help removing a stain from concrete & masonry? That's where PROSOCO can help. We have a catalog of effective and easy-to-use products to help clean an expansive range of stains. Our highly trained customer care team and field representatives are your best resources for stain identification. Wherever the job, we're here to help you make your project look its best.

TABLE OF CONTENTS

New construction staining


	- 2
Excess mortar	.4
Rust	.5
Job dirt/Dust/Mud/Clay	.5
Green vanadium	. 6
Brown manganese	. 6
White efflorescence	.7
White scum	.7
Oil and grease	.8
Acid burn	.8
Lime run	.9
Restoration staining	
Graffiti	10
Oil and grease	10
Algae/Lichen	11
Copper stains	12
Water repellent blush	12
Carbon stain	13
Silicone sealant bleed	14
Asphalt and tar	14
Hard water deposits	15
Paint16-	17
Stain removal chart18-	19
Dratactive treatments	
Protective treatments	
Siloxane PD	
Siloxane WB Concentrate	
Blok-Guard & Graffiti Control II	
Natural Stone Treatment WB Plus	
Blok-Guard & Graffiti Control Ultra	
Saltguard WB	
SL100	
SLX100	
Notos 22 6) O

New construction

Excess mortar

Description - Mortar smears or droppings on the face of masonry or surrounding materials.

Cause - Excess mortar is dropped or smeared onto the face of the masonry or surrounding materials during placement and allowed to cure.



Mortar smears on brick

Removal - Test Sure Klean 600 on red brick with gray mortar; test Sure Klean Vana Trol on colored brick, brick with colored mortar, sandstones, flagstones, slate, limestone, marble, travertine and unpolished granite; test Light Duty Concrete Cleaner on concrete brick or smooth-faced concrete block; test Custom Masonry Cleaner on textured concrete block; and test Heavy Duty Concrete Cleaner on standard gray concrete or block. Follow label instructions. For surrounding non-masonry surfaces, contact Customer Care for recommendations.

Prevention - Protect non-masonry with tarp, plastic, plywood or other suitable cover to minimize soiling. Cleanup droppings and smears during placement before curing. Mortar residues on new masonry clean most effectively within 14–28 days of installation. Smears left longer result in a more difficult clean down. Cleaning high-strength mortar/grout within seven days improves results.



Rust

Description - Red, orange or brown staining on the face of the substrate itself or concentrated along the edges of the substrate.

Cause - Rust staining originates from ferrous metals adjacent to or embedded in the substrate. Reacting



Rust on fired brick

with air, water, salts and some cleaning compounds, such metals oxidize to produce superficial rust staining or stains that are deeply embedded.

Removal - Apply Sure Klean Ferrous Stain Remover, Sure Klean 800 Stain Remover or Sure Klean Light Duty Restoration Cleaner per label instructions to remove superficial staining. Deeply embedded staining is difficult to remove and may reappear as substrates continue to dry. Contact PROSOCO for recommendations to remove deeply embedded stains.

Prevention - Protect wall cavities from rainwater during construction. Prevent moisture from getting to metal near the substrate by covering with plastic. Protect the substrate with the appropriate Sure Klean Weather Seal or Stand Off water repellent.

Job dirt, dust, mud and clay

Description - Contaminants from the job site during construction, usually dirt, red mud, mud and/ or mild atmospheric staining.

Cause - Stains collect on surfaces due to construction, wind, rain or work by other trades.



Mud on brick

Removal - Most job dirt can be removed with water via a hose or pressure washer. More stubborn stains can be removed using Enviro Klean 2010 All Surface Cleaner. Red clay mud stains can be cleaned with Sure Klean Light Duty Restoration Cleaner. Follow label instructions.


Prevention - Substrates can be protected with a tarp, plastic, plywood or other suitable cover to minimize soiling. Spread hay or straw near the base of the wall to reduce mud splashes or mortar droppings.

New construction

Green vanadium

Description - Yellow, green, green/brown or purple stains in the heart of light-colored brick units common in new or watersaturated construction.

Cause - A form of efflorescence, watersoluble vanadium salts dissolve in rainwater, construction water or muriatic acid and



Green vanadium on light brick

migrate to the surface upon drying. As the surface water evaporates, colorful salts form on masonry surface to create unsightly stains.

Removal - Let masonry dry thoroughly. Apply Sure Klean 800 Stain Remover following label instructions.

Prevention - Protect wall cavities and brick cubes from rain during construction. Let masonry dry thoroughly before cleaning with Sure Klean Vana Trol - the original proprietary masonry cleaner developed to control vanadium staining. Protect the cleaned bricks with Weather Seal Siloxane PD or Siloxane WB Concentrate.

Brown manganese

Description - Tan, brown
or gray staining
concentrated along
mortar joints of brown,
gray or other manganesecolored brick.

Cause - A form of
efflorescence, manganese
dioxide dissolved in
rainwater, construction
water or muriatic acid
migrates to the surface



Brown manganese on brick

upon drying. As water evaporates, manganese reacts with the alkaline mortar joint to create an unsightly brown stain.


Removal - Let masonry dry thoroughly. Apply Sure Klean 800 Stain Remover following label instructions.

Prevention - Remove job dirt and excess mortar from bricks prone to manganese staining using Sure Klean Vana Trol. Protect wall cavities and brick cubes from rain during construction. Let masonry dry thoroughly before cleaning. Protect the cleaned bricks with Weather Seal Siloxane PD or Siloxane WB Concentrate.

White efflorescence

Description - Loose, powdery surface salt deposit that disappears when wet and may reappear as drying continues. Seasonal.

Cause - Water-soluble
salts dissolved
in rainwater,
construction water or
groundwater migrate
to the surface upon



Efflorescence on brick

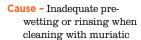
drying. As the surface water evaporates, white crystalline salts form on the surface.

Removal - Let the substrate dry thoroughly. Test Sure Klean 600 on red brick with gray mortar; test Sure Klean Vana Trol on colored brick, brick with colored mortar, sandstones, flagstones, slate, limestone, marble, travertine and unpolished granite; test Sure Klean Light Duty Concrete Cleaner on concrete brick or smooth-faced concrete block; test Sure Klean Custom Masonry Cleaner on textured concrete block; and test Sure Klean Heavy Duty Concrete Cleaner on standard gray concrete or block. Follow product label instructions.

Prevention - Protect wall cavities and brick cubes from rain during construction. Let masonry dry before cleaning. Protect the cleaned surfaces with Weather Seal Siloxane PD or Siloxane WB Concentrate.

White scum

Description - Uneven white or gray stain on brick face or mortar joints. Often appears as vertical run marks. Does not disappear when wet.





White scum on brick

acid or other acidic solutions. Portland cement mortar dissolved by the acid is absorbed by the dry wall surface to produce insoluble silicate salts commonly referred to as "scumming."

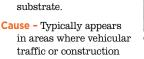
Removal - Use Sure Klean White Scum Remover following label instructions.

Prevention - Clean with the appropriate Sure Klean new brick cleaner

New construction

Oil and grease

Description - A viscous liquid derived from petroleum, or an oily or fatty liquid on or in the surface causing discoloration or darkening of the





Oil on concrete

equipment has been parked or driven. Stains also can be from a ruptured hydraulic hose on a fork lift. Also appears where food has been prepared or consumed.

Removal - Before cleaning, let the masonry dry thoroughly. To clean the surface, use Enviro Klean 2010, Consolideck Cleaner/ Degreaser, Sure Klean Asphalt & Tar Remover or Sure Klean Fast Acting Stripper, For embedded stains, use Stand Off Oil & Grease Stain Remover. Follow label instructions.

Prevention - Protect the surface with plastic, plywood or other suitable surface to minimize staining. Stand Off SLX100 can be applied to protect substrate. Stand Off Stone, Tile & Masonry Protector can also be used.

Acid burn

Description - Uneven yellow or gold stain on brick face and in mortar joints. Stained areas may also exhibit severe etching or mortar discoloration.

Cause - Cleaning with muriatic acid. Acid and impurities in the acid are rapidly absorbed by porous masonry

8



Acid burn on brick

and cannot be thoroughly water-rinsed. As the acid attacks the bricks and mortar, soluble and insoluble salts are mobilized to create unsightly stains.

Removal - Test Sure Klean 800 Stain Remover on brick; test Sure Klean Light Duty Concrete Cleaner on concrete and block; test Sure Klean Custom Masonry Cleaner on concrete and block; and test Sure Klean Heavy Duty Concrete Cleaner on standard gray concrete and block.

Prevention - Clean with the appropriate Sure Klean new construction cleaner

Lime run (carbonate staining)

Description - Hard white or gray surface crust concentrated along a mortar joint or running down from a hole or fine separation crack between brick and mortar joints. Does not disappear when wet.



Lime run on brick

Cause - Water deposited or collected in the wall during construction or

as a result of inadequate waterproofing dissolves water-soluble calcium compounds. Over a long period of time, the water migrates through openings in the wall surface. As the water evaporates, the dissolved calcium reacts with the atmosphere and crystallizes to produce a hard calcium carbonate crust on the masonry surface.

Removal - Carefully remove as much of the crust as possible using wooden scrapers. Then use Sure Klean Custom Masonry Cleaner or Heavy Duty Concrete Cleaner following label instructions. Repeated controlled applications and agitation may be required.

Prevention - Protect wall cavities from rainwater during construction. Clean with the appropriate Sure Klean new construction cleaner. Protect the cleaned masonry surfaces with Weather Seal Siloxane PD or Siloxane WB Concentrate



Lime run and calcium deposits on brick

Graffiti

Description - Writing
or drawings that
have been marked,
scratched or illicitly
sprayed on a substrate.
Common tools used are
permanent markers,
spray paint, etc.

Cause - Intentional use of spray or markers to deface a substrate.



Graffiti on brick

Removal - Several products can be used based on substrate and graffiti type: Defacer Eraser Graffiti Wipe, Sure Klean Fast Acting Stripper, Sure Klean Heavy Duty Paint Stripper, Enviro Klean SafStrip and Enviro Klean SafStrip 8. Follow label instructions.

Prevention - Surfaces are easier to clean when treated with Sure Klean Weather Seal Blok-Guard & Graffiti Control, Sure Klean Weather Seal Blok-Guard & Graffiti Control 15, or Defacer Eraser Sacrificial Coating SC-1.

Oil and grease

Description - A viscous liquid derived from petroleum, or an oily or fatty liquid on or in the surface causing discoloration or darkening of the substrate.

Cause - Typically
appears in areas
where vehicular
traffic or construction



Oil on Concrete

equipment has been parked or driven. Stains also can be from a ruptured hydraulic hose on a fork lift. Also appears where food has been prepared or consumed.

Removal - Before cleaning, let the masonry dry thoroughly. To clean the surface, use EK 2010, Consolideck Cleaner/Degreaser, Sure Klean Asphalt & Tar Remover or Sure Klean Fast Acting Stripper. For embedded stains, use Stand Off Oil & Grease Stain Remover. Follow label instructions.

Prevention - Protect the surface with plastic, plywood or other suitable protection to minimize staining. Apply Stand Off SLX100 or Stone, Tile & Masonry Protector to prevent absorption of oil and grease stains.

Algae/Lichen

Description - Biological growth that can be green, gray, black, red, orange or brown. Found most often on limestone, marble, concrete, mortar or other surfaces that contain calcium. Algae and lichen may completely cover



Biological staining on limestone

surfaces that are frequently or continuously wet.

Cause - Biological growth thrives when moisture and a food source -- such as calcium carbonate or organic matter -coincide on portions of buildings that are not exposed to constant sunlight.

Removal - Depending on the severity of the staining, Enviro

Klean ReVive and Enviro Klean ReKlaim are made to remove biological soiling following label instructions.

Prevention - Protect cleaned masonry with the appropriate Sure Klean Weather Seal or Stand Off water repellent.



Biological staining on limestone at the Douglas County Courthouse in Lawrence. Kan.



GUIDE TO COMMON MASONRY STAINS // RESTORATION

Copper stains

Description - Black, green or greenish-blue stain surrounding adjacent or embedded coppercontaining (copper, brass, bronze) metals.

Cause - Exposure to atmospheric elements causing oxidation of the architectural metals containing copper. Water mobilizes the staining from adjacent



Copper staining on concrete

metals and transfers it to the substrate. Oxidation of embedded metals migrates to the surface as the substrate dries.

Removal - Remove surface copper staining with Sure Klean Light Duty concrete Cleaner, Sure Klean Light Duty Restoration Cleaner or Sure Klean 800 Stain Remover. Remove deeply embedded copper stains with Sure Klean 515 Copper Stain Remover Follow label instructions

Prevention - Protect metals containing copper with appropriate sealer to limit weathering exposure. Protect adjacent masonry with appropriate Sure Klean Weather Seal or Stand Off water repellent.

Water repellent blush

Description - Curtain streaks, white patchy residue, or tacky residue on the masonry surface.

Cause - Overspray, overapplication or failure of water repellent emulsions to properly cure after application.

Removal - Use Sure Klean Dicone NC 9 or Dicone NC 15 Gel. Follow label instructions.

12



Water repellent blush

Prevention - Choose the appropriate Sure Klean Weather Seal water repellent. Follow application instructions, control the rate of

application and avoid overspray.

Carbon stain

Description - Stain is usually dark brown, gray or black. On acid-resistant silicate surfaces (sandstone. granite, brick, terra cotta) exposed to heavy pollution, carbon stains may obscure the entire surface. On acid-sensitive carbonate surfaces



Carbon staining on limestone

(limestone, marble, travertine), carbon stains accumulate in carved recesses that are not exposed to rain washing.

Cause - Staining is due to pollution created by current or past

burning of fossil fuels -- coal, oil, gasoline, etc. This leaves a sticky, water-resistant film over the face of the substrate. Airborne pollutants adhere to the film and accumulate progressively on the surface. On acid-sensitive carbonate surfaces, acid rain erodes carbon



Carbon staining on brick

accumulation from projecting elements, leaving such surfaces with pronounced streaking. In severe cases, calcium sulfate crusts form in carved recesses, weakening the underlying stone.

Removal - PROSOCO offers several substrate-specific products. Select the product best suited for your substrate and conditions from the following: Enviro Klean SafRestorer, Enviro Klean Restoration Cleaner, Sure Klean Light Duty Restoration Cleaner, Sure Klean Restoration Cleaner, Sure Klean Heavy Duty Restoration Cleaner, Sure Klean Heavy Duty Restoration Cleaner NE and Sure Klean 766 Limestone and Masonry Prewash followed by Sure Klean Limestone and Masonry Afterwash, Follow label instructions.

Prevention - Keep moisture out of the substrate by protecting it with the appropriate Sure Klean Weather Seal or Stand Off water repellent. Reduce the sensitivity of carbonate substrates to acid rain with Conservare HCT.

Silicone sealant bleed

Description - Dark or light bands on either side of soft silicone joints. Seen most often in natural stone or concrete panels.

Cause - Non-drying silicone oils from the sealant joint leach into the adjacent stone, concrete or masonry substrate. Light bands result when the



Silicone residue on block

leached oils repel water. Dark bands result when the leached oils attract airborne particulate.

Removal - Remove the sealant causing the stain. Replace with new sealant which is proven to be non-bleeding. Prime as recommended by the sealant manufacturer. Use Sure Klean Dicone NC 9 or Sure Klean Dicone NC 15 Gel to remove residual staining. Depending on the severity and depth of staining, repeated applications may be required. Follow label instructions.

Prevention - Many silicone sealant manufacturers recommend joint primers to prevent or minimize silicone sealant bleed. Choose a high-quality, non-bleeding sealant. Follow manufacturer's installation instructions.

Asphalt and tar

Description - Black or dark brown stains or tacky films.

Cause - Staining can occur from road/parking lot construction or repair; roof construction or repair; or below-grade waterproofing.

14



Tar on brick

Removal - Sure Klean Asphalt & Tar Remover and Sure Klean Fast Acting Stripper are the recommended products. Follow label instructions.

Prevention - Cover the adjacent substrates with protective films or sheets during construction.

Hard water deposits

Description - A hard, gray or white deposit in and on the surface of masonry. At ground level, the stain pattern often reflects how the base of the wall is wetted with landscape irrigation systems. Similar stains are also seen on surfaces in close proximity to



Hard water deposits on brick

Cause - Contamination of masonry surfaces by accidental exposure to water sources that contain a high mineral or salt content. As the water evaporates, insoluble crystalline deposits form on the face of contaminated surfaces.

water-cooling towers or water-treatment facilities.

Removal - Use Sure Klean 1261 Hard Water Deposit Remover. Follow label instructions.

Prevention - Divert sprinkler heads away from the masonry surface. Protect masonry from rain or waterborne contaminants with the appropriate Sure Klean Weather Seal product.



Hard water deposit removal from granite

Paint **

Description - Fluidapplied films of varied composition, color and texture applied to the underlying substrate. It is often necessary to remove paint films to restore the substrate's original appearance, execute needed repairs or prepare



the surface for repainting. Paint may adversely affect the ability of the underlying surface to dry, resulting in staining or premature deterioration.

Cause - Most paint is intentionally applied to alter the appearance, weathering resistance or performance of the underlying substrate. Accidental exposure occurs when paint is being applied to adjacent or overhead surfaces.

Removal - Enviro Klean SafStrip, Enviro Klean SafStrip 8, Enviro Klean Safety Peel 1, Sure Klean Heavy Duty Paint Stripper, Sure Klean Fast Acting Stripper and Defacer Eraser Graffiti Wipe can be used following label instructions.

Prevention - Protect adjacent masonry with protective films or sheets, drop cloths or other protective materials prior to painting.

that need to be stripped product and dwell time.	nould be conducted on all coatings to determine the most appropriate The table below is to be used as a ducts to try on each type of coating.	Enviro Kla	Klezz	Enviro Klass	Sure Klean HD Paint	Sure Klean Fast Agen	Defacer Eraser Graffiti Wipe
Paint/Coating type	Description	Envire	Enviro	Enviro	Sure HD pa	Sure Fast	Defac Graffi
Acrylic	Acrylics are used in high-performance solvent or water- based paints and coatings. They are most commonly found in concrete sealers, cure and seal products, floor finishes, vertical and horizontal paints, etc.	$\overline{}$	√	√	√	√	
Alkyd	Alkyds are synthetic resins based on oils used in a lot of older architectural coatings. Today, alkyd paints are mostly used as interior trim paints or combined with acrylics or polyurethanes for exterior use.				√	√	
Polyurethane	Polyurethane paints and coatings come in either one or two parts, water or solvent-based, and dry to very hard, durable, chemical-resistant films.		√	√		√	
Ероху	Epoxy paints and coatings come in either one or two parts, water or solvent-based, and dry to very hard, durable, chemical-resistant films. Used primarily in floor coatings.	$\overline{}$	\checkmark	√		√	
Spray paint (Enamel)	Spray paint is typically made from acrylic or polyurethane resins that dry to a very hard durable finish. Used as markings for utilities, designated areas, stenciling letters, etc., or for illicit graffiti tagging.	$\overline{}$	\checkmark	√	√	√	\checkmark
Elastomeric	Elastomeric wall coatings are generally acrylic latex paints designed to be applied in very thick films (about 10 times as thick as regular paints) that are tough and flexible, and stretch as cracks underneath open and close. They are used on masonry surfaces like concrete, stucco and concrete block, as well as wood and metal.		√	√	\checkmark	√	

GUIDE TO COMMON MASONRY STAINS

16

GUIDE TO COMMON MASONRY STAINS

Masonry stain removal

Stain	Product				
Brown manganese	800 Stain Remover Ferrous Stain Remover				
Acid burn	800 Stain Remover				
Lime run	Custom Masonry Cleaner Heavy Duty Concrete Cleaner				
Green vanadium	800 Stain Remover				
Job dirt/dust	Vana Trol 600 2010 All Surface Cleaner Safety Klean Vana Trol				
White scum	White Scum Remover				
Paint	Fast Acting Stripper Heavy Duty Paint Stripper	Safety Peel 1 SafStrip 8 SafStrip			
Asphalt, tar, oil	Cleaner/Degreaser	Asphalt & Tar Remover			
Rust	Ferrous Stain Remover 800 Stain Remover	3 1 13			
Algae, lichen	ReKlaim	ReVive			
Copper	800 Stain Remover Limestone Restorer	515 Copper Stain Remover*			
Silicone sealants	Dicone NC9	Dicone NC15 Gel			
Mud	Restoration Cleaner Light Duty Restoration Cleane	Custom Masonry Cleaner er 2010 All Surface Cleaner			
Hard water deposit	1261 Hard Water Deposit Remo	over Custom Masonry Cleaner			
Efflorescence	600 Safety Klean	Light Duty Concrete Cleaner Vana Trol			
Oil and grease	Asphalt & Tar Remover	Cleaner/Degreaser			
Graffiti Unprotected surface	Fast Acting Stripper SafStrip 8				
Graffiti Protected surface	Graffiti Wipe	SafStrip 8			
Always test to ensure desired results and proper dilution where appropriate.	* Special order only. Call 800	0-255-4255 for more information.			

GUIDE TO COMMON MASONRY STAINS // MASONRY STAIN REMOVAL GUIDE TO COMMON MASONRY STAINS

18

19

Protective treatments

Weather Seal Siloxane PD (Predilute)

is a ready-to-use, water-based silane/siloxane water repellent for concrete and most masonry and stucco surfaces. Siloxane PD will not impair the natural breathing characteristics of treated surfaces. It helps masonry resist cracking, spalling, staining and other damage related to water intrusion.



Weather Seal Siloxane WB Concentrate

is a concentrated water repellent designed for dilution with fresh water at the job site. This solventfree blend of silanes and oligomeric alkoxysiloxanes mixes easily with water to produce a penetrating



water repellent ideal for application to dense or porous masonry surfaces.

Weather Seal Blok-Guard & Graffiti Control II

is a clear-drying, waterbased silicone emulsion for weatherproofing concrete block and other porous masonry materials. Blok-Guard & Graffiti Control II protects interior and



exterior masonry surfaces from graffiti attacks without altering the natural appearance.

Weather Seal Natural Stone Treatment WB Plus

is a water-based water repellent for limestone, marble and travertine that delivers the same performance as solvent-based products, without the drawbacks of traditional water-based treatments



Weather Seal Blok-Guard & Graffiti Control Ultra

is a clear, solvent-based silicone elastomer formulated to weatherproof concrete block and other porous masonry materials. Blok-Guard & Graffiti Control Ultra protects masonry surfaces from repeated graffiti attacks without altering the natural appearance.



Consolideck Saltguard WB

is a ready-to-use, water-based, VOCcompliant silane/siloxane water repellent and "chloride screen" for the protection of concrete and masonry. Saltguard WB protects horizontal and vertical surfaces from moisture intrusion and chemical attack of chloride salts.



Weather Seal SL100

Protects vertical concrete and masonry surfaces against water and waterborne contaminants. The small molecular structure ensures maximum penetration and colorless protection of dense, colorsensitive surfaces.



Stand Off SLX100 Water & Oil Repellent

Combines water and oil repellency on most substrates to prevent staining by waterborne and oily substances. This modified "neat" silane system offers invisible protection and low volatility.



GUIDE TO COMMON MASONRY STAINS // PROTECTIVE TREATMENTS

GUIDE TO COMMON MASONRY STAINS // PROTECTIVE TREATMENTS

Let beauty and value endure

Whether it's brand new or centuries old, let the beauty — and value — of your masonry endure with PROSOCO's other products for cleaning, protecting and maintaining concrete, brick and stone.

Defacer Eraser products

It's a fact – rapid removal is the key to eliminating graffiti. PROSOCO's Defacer Eraser line is the key to rapid removal. Graffiti practically slides off surfaces treated with Defacer Eraser graffiti removers and protective treatments.

Weather Seal products

Give your vertical and horizontal concrete and masonry deep, long-lasting protection against salt attack, water penetration and more.

Stand Off tile and stone care products

The value of stone or ceramic tile surfaces drops with every ground-in bit of grease, grime, food, oil or other contaminant that besmudges it. Water penetration, and its destructive freeze-thaw cycle, ruins expensive masonry. Keep those enemies at bay with Stand Off products.

Sure Klean new construction cleaners

New construction cleaning makes all the difference in the appearance of a new building. Safely strip excess mortar, job dirt, efflorescence and other staining from new masonry surfaces.

Consolideck lithium silicate floor hardeners


Concrete floors are harder, denser and shinier when treated with Consolideck LS or ^{LS}Guard. Easy to apply with a brush, roller or spray, these products require no scrubbing or flushing. Great for decorative concrete or utility gray.

R-Guard air- and water-resistive barriers

Keep destructive air and water from leaking into wall assemblies during construction and for the life of the building. Structural, breathable, durable and continuous, R-Guard products drive energy bills down and mold-resistance up!



3741 Greenway Circle • Lawrence, KS 66046 800 255 4255 • prosoco.com



use these links to learn more about PROSOCO







About us

CPG06 © PROSOCO 04-2015

Our website

Email us

Sure Klean

MASONRY CLEANING PRODUCTS

You. Us. The project.



PROSOCO.COM